

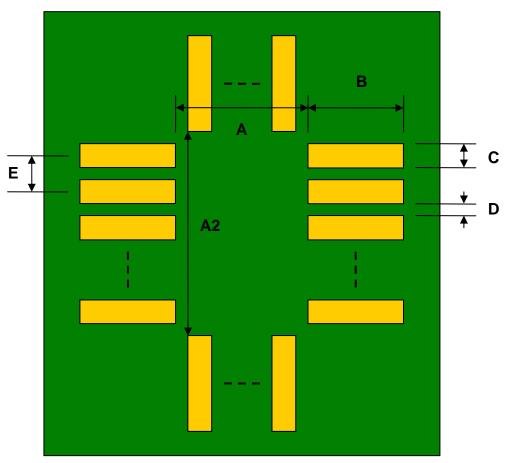
Datasheet revision 1.0

www.Proto-Advantage.com

## LLP-36 to DIP-36 SMT Adapter (0.5 mm pitch, 6 x 6 mm body)

DIMENSIONS						
REF.	mm			inches		
	MIN.	TYP.	MAX.	MIN.	TYP.	MAX.
Α		5.20				
A2		5.20				
В		2.00				
С		0.25				
D		0.25				
Е		0.50				
F					0.600	
G					0.100	
Н					0.025	

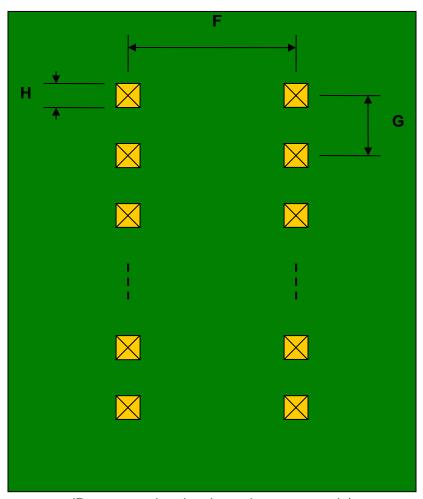
## **Top View (SMT Footprint)**



(Representative drawing only - not to scale)

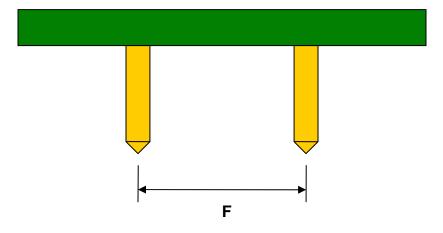


## **Bottom View (DIP Pins)**



(Representative drawing only - not to scale)

## Side View (DIP Pins)



(Representative drawing only - not to scale)

