

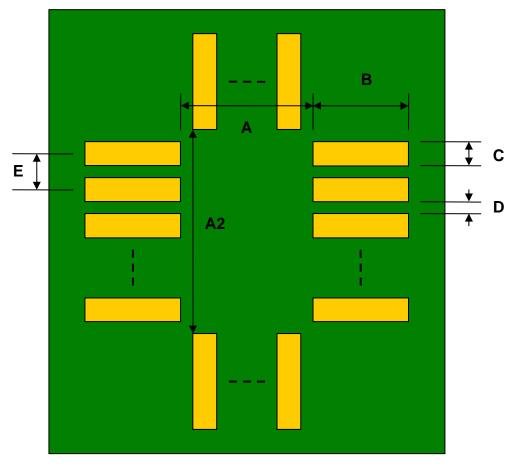
Datasheet revision 1.0

www.Proto-Advantage.com

LLP-32 to DIP-32 SMT Adapter (0.5 mm pitch, 5 x 5 mm body)

| DIMENSIONS | | | | | | |
|------------|------|------|------|--------|-------|------|
| REF. | mm | | | inches | | |
| | MIN. | TYP. | MAX. | MIN. | TYP. | MAX. |
| Α | | 4.20 | | | | |
| A2 | | 4.20 | | | | |
| В | | 2.00 | | | | |
| С | | 0.25 | | | | |
| D | | 0.25 | | | | |
| E | | 0.50 | | | | |
| F | | | | | 0.600 | |
| G | | | | | 0.100 | |
| Н | | | | | 0.025 | |

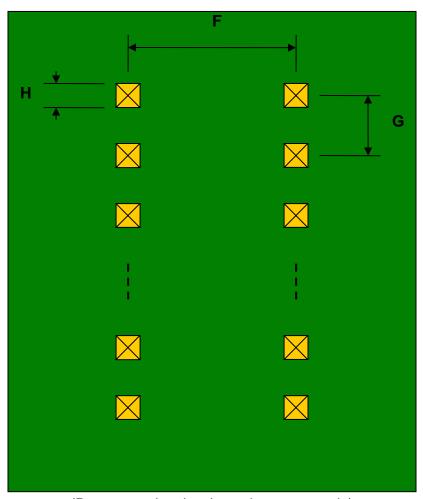
Top View (SMT Footprint)



(Representative drawing only - not to scale)

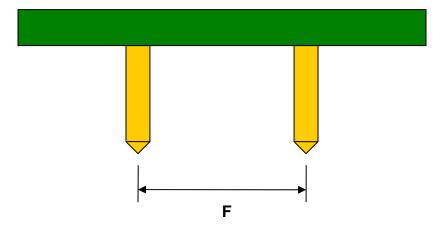


Bottom View (DIP Pins)



(Representative drawing only - not to scale)

Side View (DIP Pins)



(Representative drawing only - not to scale)

