

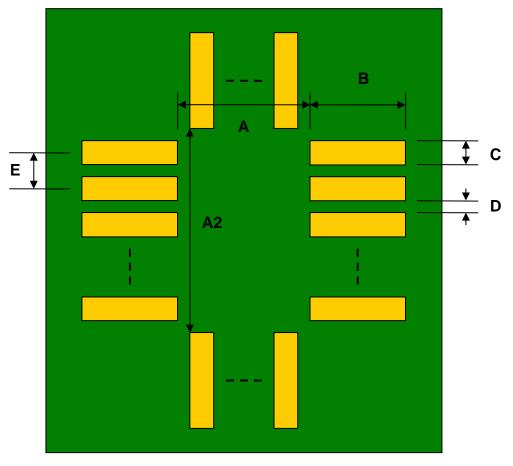
Datasheet revision 1.0

www.Proto-Advantage.com

## LLP-20 to DIP-20 SMT Adapter (0.4 mm pitch, 3 x 2.5 mm body)

DIMENSIONS						
REF.	mm			inches		
	MIN.	TYP.	MAX.	MIN.	TYP.	MAX.
Α		1.70				
A2		2.20				
В		2.00				
С		0.20				
D		0.20				
Е		0.40				
F					0.300	
G					0.100	
Н					0.025	

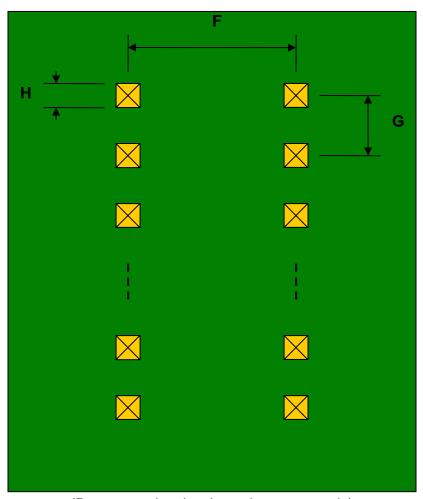
## **Top View (SMT Footprint)**



(Representative drawing only - not to scale)

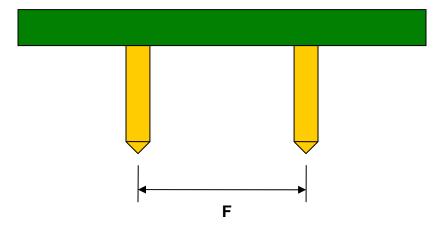


## **Bottom View (DIP Pins)**



(Representative drawing only - not to scale)

## Side View (DIP Pins)



(Representative drawing only - not to scale)

