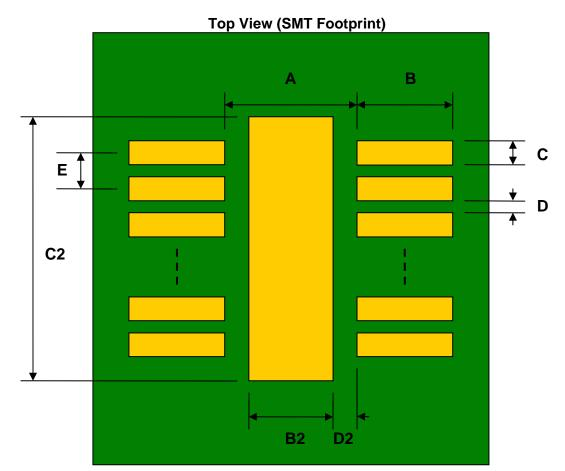


Datasheet revision 1.0

www.Proto-Advantage.com

LLP-14 to DIP-14 SMT Adapter (0.5 mm pitch, 3 x 4 mm body)

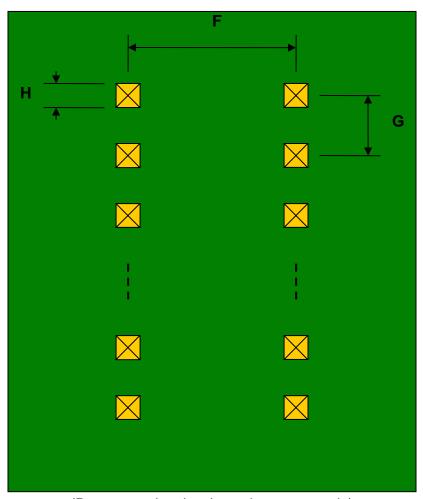
DIMENSIONS						
REF.	mm			inches		
	MIN.	TYP.	MAX.	MIN.	TYP.	MAX.
Α		2.20				
В		2.00				
С		0.25				
B2		1.60				
C2		7.00				
D		0.25				
D2		0.30				
Е		0.50				
F					0.300	
G					0.100	
Н					0.025	



(Representative drawing only - not to scale)

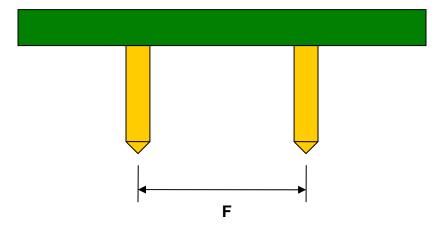


Bottom View (DIP Pins)



(Representative drawing only - not to scale)

Side View (DIP Pins)



(Representative drawing only - not to scale)

