

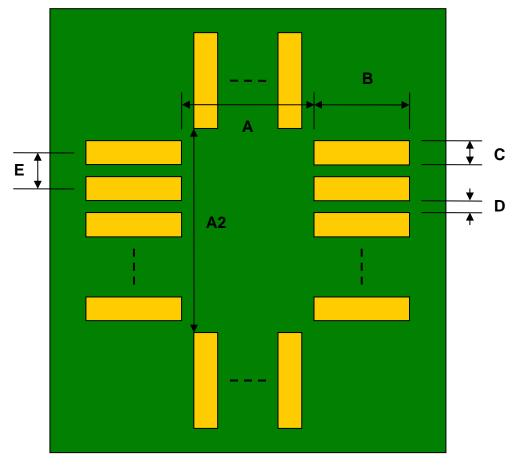
Datasheet revision 1.0

www.Proto-Advantage.com

CSP-24/UCSP-24 to DIP-24 SMT Adapter (0.5 mm pitch, 3.5 x 4.5 mm body)

DIMENSIONS						
REF.	mm			inches		
	MIN.	TYP.	MAX.	MIN.	TYP.	MAX.
Α		2.50				
A2		3.50				
В		2.00				
С		0.30				
D		0.20				
Е		0.50				
F					0.600	
G					0.100	
Н					0.025	

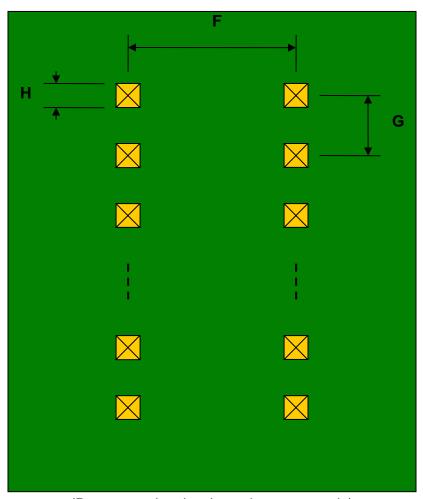
Top View (SMT Footprint)



(Representative drawing only - not to scale)

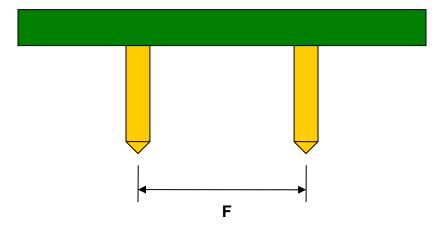


Bottom View (DIP Pins)



(Representative drawing only - not to scale)

Side View (DIP Pins)



(Representative drawing only - not to scale)

