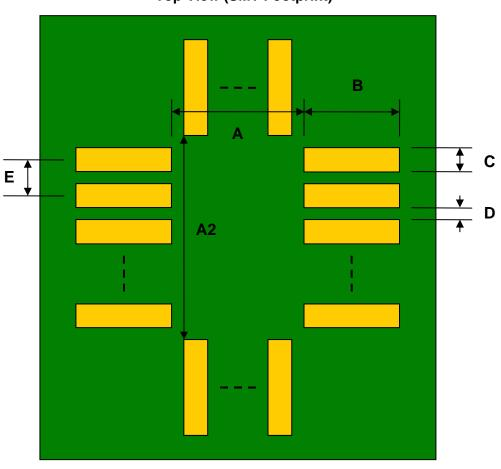


Datasheet revision 1.0

www.Proto-Advantage.com

## PLCC-28/JLCC-28/LCC-28 to DIP-28 SMT Adapter (1.27 mm pitch, 12.5 x 12.5 mm body)

DIMENSIONS						
REF.	mm			inches		
	MIN.	TYP.	MAX.	MIN.	TYP.	MAX.
Α		9.25				
A2		9.25				
В		2.75				
С		0.80				
D		0.47				
E		1.27				
F					0.600	
G					0.100	
Н					0.025	

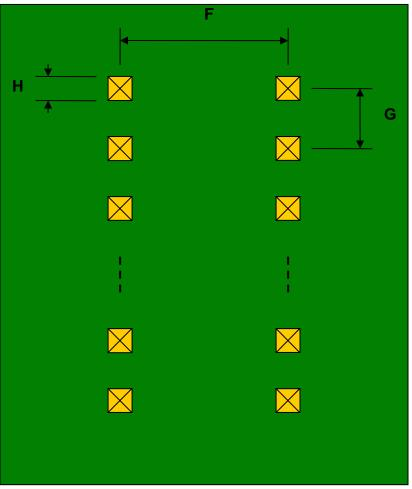


Top View (SMT Footprint)

(Representative drawing only - not to scale)

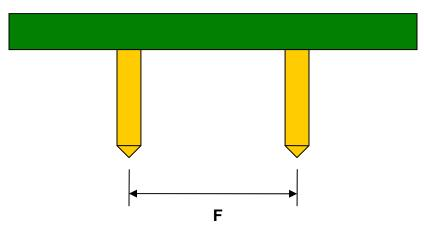


Bottom View (DIP Pins)



(Representative drawing only - not to scale)

## Side View (DIP Pins)



(Representative drawing only - not to scale)

2