

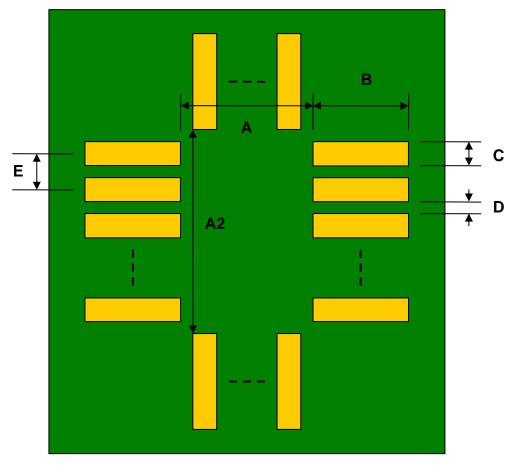
Datasheet revision 1.0

www.Proto-Advantage.com

PLCC-20/JLCC-20/LCC-20 to DIP-20 SMT Adapter (1.27 mm pitch, 10 x 10 mm body)

DIMENSIONS						
REF.	mm			inches		
	MIN.	TYP.	MAX.	MIN.	TYP.	MAX.
Α		6.75				
A2		6.75				
В		2.75				
С		0.80				
D		0.47				
Е		1.27				
F					0.300	
G					0.100	
Н					0.025	

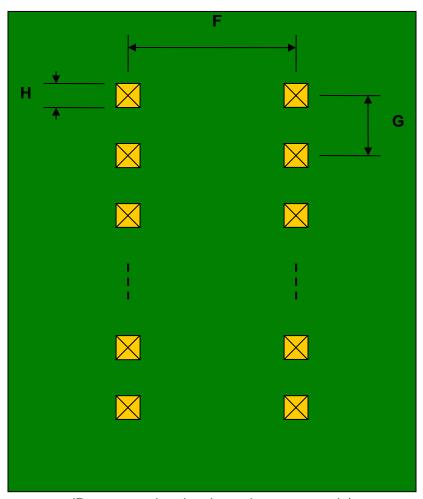
Top View (SMT Footprint)



(Representative drawing only - not to scale)

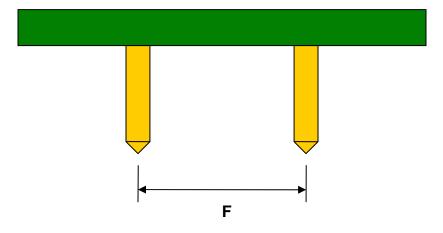


Bottom View (DIP Pins)



(Representative drawing only - not to scale)

Side View (DIP Pins)



(Representative drawing only - not to scale)

